

# GLOBAL TAPING & FINISHING SOLUTION



#### Flat joint



#### 1ST PASS

#### 01 | APPLYING



Using the 80 mm Plastering Roller, fill joints with compound and work it from the middle to the top, and then from the middle to the bottom. in maximum 2 passes.

#### 02 | EMBEDDING



Embed the tape with the 10 cm DécoLiss'\*Stiff blade and remove any excess compound.


#### 2<sup>ND</sup> PASS AFTER DRYING

#### 03 | APPLYING



After drying, apply second coat of jointing compound on top of tape using the 180 mm Plastering Roller.

#### **04 | WIPING DOWN**



Wipe down with DécoLiss'® Stiff Blade 30 cm which ensures even pressure and the rigidity so as to minimise risk of any hollows.

# DécoLiss'

#### **Taping Kit**

# COMPLETE SYSTEM FOR TAPING - FLAT AND CORNER JOINTS

#### Specifications

#### Contains:

- 2 Stiff DécoLiss' blades (10 and 30 cm)
- 1 DécoLiss' handle
- 3 Plastering Rollers Roll'Enduit® Clip (80, 180 and corner)
- 1 Corner trowel
- 1 extension pole (2x0,70 m)





#### Roll'Enduit® Clip

COMPLETE FILLER ROLLER FOR TAPING -NO SPATTER - APPLICATION TIME 3 TIMES FASTER

Easy to apply, burr-free - Constant thickness of the coating for fully flat finish.

#### Specifications

- Black nylon fibers 18 mm High resilience
- Recommended: Ready-to-use paste coating, airless machine coating roller applied coating
- Can be used with some powder coatings, preferably dry and not set, and prepared in a rather fluid way.
- Patented

#### DécoLiss'® stiff blade

EMBEDDING TAPE WITH THE 10 CM STIFF BLADE -WIPING DOWN WITH THE 30 CM ON PLASTERBOARD JOINT (SECOND PASS)

#### Specifications

- Tempered stainless steel blade 0.4 mm Rounded edges
- High performance Bi-Flex technology blade with PVC counter blade
- Patented

#### DécoLiss'® bimateiral handle

TO FIT THE DECOLISS BLADE 568 ON THE EXTENSION POLE CODE 1482. ADJUSTABLE

- Male conical head with fixing pins
- Cam locking system: fas and efficient



Size:	Réf.	
Complet	<b>e f</b> iller roller	
80 mm	5987080	X1
180 mm	5987180	X1
Fille	r roller	
80 mm	987080	X1
180 mm	987180	X1



Size:	Réf.
10 cm	568010 X1
30 cm	568030 X1



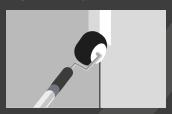
Réf.	Û



#### Corner joint

#### 1ST PASS

#### 01 | APPLYING



Using the Corner Plastering Roller, fill joints with compound and work it from the middle to the top, and then from the middle to the bottom, in maximum 2 passes.

#### 02 | EMBEDDING



Embed the tape with the Corner Trowel and remove any excess compound.

#### 2<sup>ND</sup> PASS AFTER DRYING

#### 03 | APPLYING



After drying, apply second coat of jointing compound on top of tape using again the Corner Plastering Roller.

#### 04 | WIPING DOWN



Wipe down with the Corner Trowel.

#### Roll'Enduit®Clip Corner

#### COMPLETE CLIP CORNER FILLER ROLLER - NO SPATTER

Easy to apply and smooth - Even thickness of the layer.

#### Specifications

- Black nylon fibers 18 mm High resilience
- Recommended : Ready-to-use paste coating, airless machine coating, roller applied coating
- Can be used with some powder coatings, preferably dry and not set, and prepared in a rather fluid way
- Patented



#### **Corner Trowel**

#### EMBEDDING AND WIPING DOWN OF COR - NER PLASTERBOARD JOINTS

Slightly opened angle, blade flexibility & spring effect of the ball-joint to fit most of the right angle plasterboard corners.

#### Specifications

- Stainless Steel blade, reversed edges
- Handle to be clipped-on pole code 1482



# Extension pole Clip'System

#### Specifications

- Aluminium tubes
- Telescopic
- Female conical head with pin fixing system
- Cam locking system of pole : fast and efficient

# Size: Réf. © 2 x 0,70 m 1482070 X1 2 x 1,00 m 1482100 X1

## **Additional products**

#### Clip-on corner roller

#### USED JUST AFTER THE TAPING TOOL, THE ROLLER EMBEDS THE TAPE IN THE CORNER

To be used before the corner trowel code 2201

- To be clipped on telescopic pole code 1482
- Steel frame with ball-joint
- 4 nylon wheels



Réf.	<b>©</b>
Inside corner	
2946000	X1
Outside corner	
2948000	X1

#### **Additional products**



#### Taping knife

THROUGH ALUMINIUM TIP FOR STRIKING Flexible blade Ergonomic, balanced shape

#### **Specifications**

- Tempered, shiny polished, stainless steel blade
- Bi-material handle
- Patented



15 cm 2783015 X5

#### Multipurpose scraper

6 IN 1 TOOL: SCRAPE, STRIP, FILL, WIDEN CRACKS, CLEAN ROLLERS AND STRIKE

#### Specifications

- Tempered, shiny polished, stainless steel blade
- Bi-material handle
- Through aluminium top



Size:	Réf.		
7 cm	2609000	X5	

#### Set of taping knives

**IDEAL COMPOSITION FOR TAPING** ON PLASTERBOARD JOINTS

#### Specifications

- Composition: 1 multipurpose scraper + 7 flexible taping knives (2, 4, 6, 8, 10, 12 et 15 cm)



#### **Inside corner Trowel**

- Stainless steel blade
- Composite handle
- Unbreakable striking tip and protection of index finger
- Patented





# /////// FINISHING

#### 05 | SEEING



#### LOW ANGLE LAMP

Powerful light to see and control your work. Lean it on the walls and the ceilings manually or with the extension pole.



#### Cordless flat-light lamp on pole

#### POWERFUL CORDLESS LAMP - LIVE DEFECT DETECTION - THE QUALITY OF THE WORK

PERFORMED AVOIDS COSTLY TOUCHING UP

Quality control for all surface preparations (smoothing, sanding and painting) Very easy and fast positioning: can be placed on wall or ceiling up to 3 m (10,60 Feet) thanks to shock-resistant and non-slip ends and to the quick adjustment pole. No cumbersome wires to connect

Can be used with the 3.5 m cable (11.50 feet).



#### Cordless flat-light lamp

#### Specifications

- Charged by cable included
- Charging time: 2 hours
- Autonomy: 5 hours
- Equipped with 3 LED bulbs with narrow beam to avoid dazzling
- Does not heat and low energy consumption
- Weight = 2.3 kg
- Dim = 36x45x12 cm
- Electricity: DC 12v Colour temperature = 6500K
- LED lifetime = 20,000 hours



1378000 X1

#### Charger for flat-light lamp



1378001 X1

#### FOR THE CORDLESS FLAT-LIGHT LAMP CODE 1378000 **BATTERY CHARGED IN 2 HOURS**

#### Specifications

Charger Input: 100-240Vac 50/60Hz 0.35A Max Output: 16.8Vdc 1.5A with International electric adaptors

#### **Extension pole Clip'System**



- Aluminium tubes
- Telescopic
- Female conical head with pin fixing system
- Can locking system of pole : fast and efficient



Apply the finishing compound to large surface areas with the 220 mm Plastering Roller. Easy and even layered compound application thanks to the resilience of the fibers.



Smooth with the 45 or 60 cm ParfaitLiss'® Blade ensuring no burrs thanks to its rounded edges.

# L'OUTIL 100 PARFAIT® MANUFACTURER SINCE 1920

# Parfait Liss'®

#### Roller smothing kit

COMPOSITION SPECIALLY DESIGNED FOR APPLY AND SMOOTHING COATINGS. FOR FINISHING AT VERY HIGH SPEED WITH NO LOSS OF PLASTER AND REDUCED SANDING WORK.

#### Specifications

#### Contains:

- 4 Parfait Liss'® blades (10, 25, 45 and 60 cm)
- 1 telescopic pole ParfaitLiss'® (2 x 0,50 m)
- 2 Plastering Rollers Roll'Enduit® Clip (80 and 220)
- 1 Clip'System extension pole (2x0,70 m)





#### Roll'Enduit® Clip complete filler rolle

COMPLETE FILLER ROLLER FOR TAPING - ROLLER TO APPLY COMPOUND - NO SPATTER - APPLICATION TIME WITH ROLLER 3 TIMES FASTER

Easy to apply and smooth, burr-free - Even thickness of the coating for fully fla **Specifications** 

- Black nylon fibers 18 mm High resilience
- Recommended : Ready-to-use paste coating, airless machine coating, roller applied coating
- Can be used with some powder coatings, preferably dry and not set, and prepared in a rather fluid way.
- Patented

#### Roller frame for filler roller 987

IMPROVE STIFFNESS BETWEEN POLE/FRAME

#### Specifications

- Frame to be clipped on poles code 1482

# 80 mm 2997080 X1 220 mm 2997220 X1

#### Extension pole Clip'System

#### Specifications

- Aluminium tubes
- Telescopic
- Female conical head with pin fixing system
- Cam locking system of pole : fast and efficient



5987080 X1

987080 X6

220 mm 5987220 X1

220 mm 987220 X6

80 mm

80 mm



# ////// FINISHING 2

#### **Smoothing**

#### ParfaitLiss'® blade

HIGH-PRODUCTIVITY: SMOOTHING OF SPRAYED & ROLLER COMPOUNDS. FINISHING AND SKIMMING WITHOUT BURRING ON JOINT TAPES AND PLASTERBOARDS.

Ergonomic and lightweight - Perfectly even layer on the entire length of the blade - Hand use or

#### Specifications

- Stainless steel flexible blade and ultra resistant to abrasion
- Rounded edges for no marks
- High performance Bi-Flex technology blade on PVC profile



#### ParfaitLiss'® pole

FOR CEILINGS, WALLS AND FLOORS Ultra-lightweight and telescopic - Can be used with the Smoothing Blades (code 541) or the paring knives (code 4541) of the ParfaitLiss'range

- Aluminium tube
- Swivel head
- New fast and efficient cam locking system
- Adjusted with Allen key of 3 mm





# FINISHING ////////

#### **Airless Spraying**





#### ParfaitLisss'® Large surface set

## COMPOSITION SPECIALLY DESIGNED FOR AIRLESS SPRAYING.

For smoothing at very high speed over large surface areas and with no loss of plaster, reduced sanding work.

#### Specifications

#### Contains:

- Parfait Liss'® blades (25, 35, 45, 60, 80 and 100 cm)
- 1 telescopic pole 3541 (2 x 1 m)

(h)





80428 X1



HIGH-PRODUCTIVITY: SMOOTHING OF SPRAYED & ROLLER COMPOUNDS. FINISHING AND SKIMMING WITHOUT BURRING ON JOINT TAPES AND PLASTERBOARDS.

Ergonomic and lightweight - Perfectly even layer on the entire length of the blade - Hand use or with telescopic poles ref 3541 (not supplied)

#### **Specifications**

- Stainless steel flexible blade and ultra resistant to abrasion
- Rounded edges for no marks
- High performance Bi-Flex technology blade on PVC profile

	The same of the sa	
Size :	Réf.	<b>©</b>
25 cm	541025	X2
35 cm	541035	X2
45 cm	541045	X2
60 cm	541060	X2
80 cm	541080	X1
100 cm	541100	X1

#### ParfaitLisss'® pole

#### FOR CEILINGS, WALLS AND FLOORS

Ultra-lightweight and telescopic - Can be used with the Smoothing Blades (code 541) or the paring knives (code 4541) of the Parfait Liss' range.

#### Specifications

- Aluminium tube
- Swivel head
- New fast and efficient cam locking system
- Adjusted with Allen key of 3 mm



2 x 1,00 m 3541100 X1

# Parfait Liss.

#### **SMOOTH AIRLESS COMPOUNDS**

#### For smoothing without burrs

- Large surface areas
- Very high productivity
- No loss of compound
- Hardly any sanding required





# /////// FINISHING

#### Additional products

#### Finishing Trowel double blade

TO FINISH PLASTERBOARD TAPES AND SURFAE Flat smoothing, with no removal of material Rounded edges, no visible rivets: smoothing without burrs

#### Specifications

- Tempered stainless steel blade
- Thickness 0.3 mm
- Bi-Flex double blade technology
- Bi-material polycarbonate/Soft: Lightweight, comfort and sturdiness
- Patented





45 x 11 cm 1725045 X1

#### Finishing Trowel double blade

TO FINISH PLASTERBOARD TAPES AND SURFAE Flat smoothing, with no removal of material Rounded edges, no visible rivets: smoothing without burrs

#### Specifications

- Tempered stainless steel blade
- Thickness 0.3 mm
- Bi-Flex double blade technology
- Ergonomic composite handle
- Lightweight aluminium frame





#### M Dimensions : 30 x 11 cm 1726030 X1 35 x 11 cm 1726035 X1

#### Bi-flex finishing trowel

RECOMMENDED TO FLATTEN DOWN TAPES Bi-flex technology Gradual rounded edges and angles to leave no marks Slim and nifty - 40% lighter

- Tempered stainless steel blade
- Thickness 0.4 mm
- Rubber material handle for comfort, polycarbonate frame for rigidity/lightness balance
- Patented





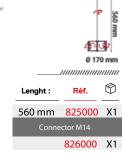
#### Mixing paddle

FOR HEAVY & STICKY MATERIALS LIKE GLUES, & READY-MIX COMPOUNDS For drilling machines or on mixer with the M14 mixer adapter code 826000 - VORTEX LATE - RAL effect : increases the homogeneity of the coatings, reduces the drying time by improved aeration of the product.

#### Specifications

- Hexagonal stainless steel mixer Ø10
- Polypropylene paddle Ø170 mm
- Quantity mixed: 10 to 50 kg
- Made in France





#### ParfaitLiss'® Stiff blade

FOR PARING AND PREPARING SURFACES Easy two-hand operation thanks to its large ergonomic handle - lightweight

#### **Specifications**

- Tempered stainless steel blade 0.6 mm Rounded edges
- Does not scratch surfaces
- Ergonomic handle Riveted for professional quality in heavy duty use
- Patented





Size: 60 cm 4541760 X1 **Poncer** 

**06 | SANDING FLAT SURFACE** 

07 | PONCER LES ANGLES





For finishing at a height. Sanders mounted on a high density pag for easy and even sanding. Reduces the pressure required.





#### **Dust-free sanding set**

75 PIECES KIT FOR FINISHING: SANDING **EXCLUSIVE CONCEPT** 

#### Specifications

#### Contains:

- 1 Manual flat sander
- 2 sanders: 1 flat / 1 corner
- Telescopic pole 2 x 1 m
- 1 Hose to vaccum cleaner
- 30 Sandpapers for flat sander: grain 120/180/220
- 10 Sanding mesh grain 120
- 20 Sandpapers for corner sander: grain 120/180
- 10 Sanding mesh grain 120





80488 X1





#### FOR FINISHING FLAT SURFACES AT A HEIGHT

Sander mounted on a high density pad for easy and even sanding Reduces the pressure required

#### Specifications

#### Contains:

- Sander with extraction + Telescopic pole 2x1 m
- Flat sander 20 x 20 cm, with built-in extraction



#### TO BE CONNECTED TO CLIP'SYSTEM® POLE CODE 1482

Sander mounted on a high density pad for easy and even sanding, with built-in extraction. Reduces the pressure required

#### Specifications

#### Contains:

- Self-adhesive side Dimensions: 20 x 20 cm
- Quick implementation
- Supplied without sandpaper

#### Corner sander with pole



1349000 X1

#### FOR FINISHING CORNER AT A HEIGHT

Sander mounted on a high density pad for easy and even sanding Reduces the pressure required

#### Specifications

#### Contains:

80321 X2

1349000 X1

- Corner Sander with extraction + Telescopic pole 2x1 m
- Sander 140 x 120 mm
- Supplied without sandpaper



#### TO BE CONNECTED TO POLE CODE 1482

Sander mounted on a high density pad for easy and even sanding; Reduces the pressure required

#### **Specifications**

#### Contains:

- Self-adhesive side Dimensions: 140 x 120 cm
- Quick implementation
- Supplied without sandpaper

# ////// FINISHING

# Sanding



SANDER MOUNTED ON A HIGH DENSITY PAD FOR EASY AND EVEN SANDING REDUCES THE PRESSURE REQUIRED

Distribution of suction over the entire surface.

#### Specifications

- Self-adhesive side
- Foam handle
- Remove the 2 caps before connecting the vacuum cleaner
- Dimensions : 20 x 20 cm
- Supplied without sandpaper



#### Specifications

- For ErgoLiss' Concept length: 5m
- Tapered rubber connector the suction end
- second end can be connected to the Clip'System® poles with rubber end cap code 1482, or to the manual Ergo'Liss sanders code 1357



Self-gripping on both sides : Quick and easy changing

#### Specifications

- High Density Foam
- Dimensions : 20 x 20 cm



ON ERGO'LISS CORNER SANDER CODE: 1357000 OR 1349000

Self-gripping on both sides: Quick and easy changing

#### Specifications

- 2 High Density Foam
- Dimensions : 140 x 120 cm

# Sandpaper for flat sander



#### SPECIALLY FOR COATINGS - FINISHING WORK

Quality: Anti-clogging Time saving: quick installation thanks to the Velcro fastening system

#### Specifications

- 10 sandpapers
- Dimensions : 20 x 20 cm

Grain :	Réf.	<b>©</b>	
120	5396120	X5	
180	5396180	X5	
220	5396220	X5	
sanding mesh			
120	5398120	X5	

# Sandpaper for corner sander



#### SPECIALLY FOR COATINGS - FINISHING WORK

Quality: Anti-clogging Time saving: quick installation thanks to the Velcro fastening system

- 10 sandpapers
- Dimensions : 20 x 20 cm

Grain :	Réf.	0		
180	5392180	X5		
120	5392120	X5		
san	sanding mesh			
120	5399120	X5		

# GLOBAL TAPING & FINISHING SOLUTION

### Roller smoothing kit ParfaitLiss'®



2 x 1482070











#### Roller smoothing kit ParfaitLiss'



1 x 1378000 1 x 1378001

80401

1 x 1482150



# Roller smoothing kit ParfaitLiss'®



1 x 541045

1 x 541060 1 x 3541050 1 x 1482070

1 x 5987080 1 x 5987220



#### Spraying ParfaitLiss'® kit



1 x 541080 1 x 541100 1 x 3541100



#### **Dust-free sanding set**



80488

1 x 1354100

1 x 1349000 1 x 1357000 1 x 1350000

1 x 5396180 1 x 5396220

1 x 5398120 1 x 5392120

1 x 5392180

1 x 5399120 1 x 1367000







L'OUTIL PARFAIT - CHALIMONT

MARQUARDT SAS - Capital de 1 500 000 € Z.I. de Racine - BP 8 - 63650 LA MONNERIE

**FRANCE** 

Phone +33 4 73 51 40 27 Fax +33 4 73 51 45 25 E-mail: export@outilparfait.com

